VACUUM SVVITCHES

We offer an extensive selection of vacuum switches affording the end-user maximum versatility in a wide range of operating environments. Our preset switches are set at the factory to the specifications and parameters to fit our customers' requirements. Our field adjustable switches allow our customers the flexibility of easily setting the switch parameters in the field as driven by the needs of the project.

	Vacuum Switch Selection Guide	23	
	Part Number Construction	. 24	
P88V	Economical Vacuum Switch	25	
P100V	High Accuracy Low Vacuum Environment Vacuum Switch	26	
P117V	Stainless Steel Miniature Vacuum Switch	27	
P117LV	NEMA 4 Stainless Steel Vacuum Switch	28	
W117V	Ultra Pure Stainless Steel Vacuum Switch	29	
W117LV	NEMA 4 Ultra Pure Stainless Steel Vacuum Switch	30	
P119V	Zinc Diecast Body Vacuum Switch	31	
J205V	J205V High Pressure Vacuum Set Point Vacuum Switch	32	
J205LV	J205LV NEMA 4 High Pressure Vacuum Set Point	33	





Vacuum Switch Selection Guide

The chart below gives an overview of our vacuum switch product catalog at Whitman, and the functionality of each of our switches. Depending on your desired set point, and maximum system pressure, you will find a switch that will meet your specific needs and exceed your expectations.

SPECIFICATIONS

	P88V / P88C	P100V	P117V / P117LV	W117V / W117LV	P119V	J205V / J205LV
Minimum Set Point (InHg)	6.0	0.40	1.6	1.6	1.6	1.6
Maximum Set Point (InHg)	28.0	11	28.2	28.2	28.2	28.2
Maximum System Vacuum (InHg)	29.9	11	29.9	29.9	29.9	29.9
Maximum System Pressure (PSIG)	0	0	0	0	0	5,000

Steps Required for Identifying the Right Vacuum Switch for your Application:

- Step 1: Identify the Maximum System Pressure on your Application
- Step 2: Identify your Set Point and if on "Increasing" or "Decreasing" vacuum
- **Step 3:** Select a Sensor Code that applies to the Maximum System Pressure and Set Point Range desired for your application Reference Table A on the corresponding Switch Page
- **Step 4: Determine your Set Point Option: C-set** (Customer set, field adjustable), **K-set** (Factory pre-set to customer specifications, field adjustable), **F-set** (Factory set, non-adjustable)
- Step 5: Select your Electrical Amperage and Contact Selection Reference Electrical Switch Tables
- Step 6: Select your Electrical Interface Reference Electrical Interface Options
- **Step 7: Select your Wire Length if longer than 12"** (Standard) is desired
- Step 8: Confirm Wetted Materials are compatible with Fluid and Environment
- Step 9: Select Additional Options Reference Additional Options or Consult Factory

Please refer to our website at **www.whitmancontrols.com** for additional information or contact our engineering department at *engineering@whitmancontrols.com*.

Limitation of Application Liability:

Whitman Controls Corporation assumes the buyer to be expert in the intended application of Whitman Controls' products. Whitman Controls claims no special expertise in the application of its products in the buyer's equipment. Whitman Controls accepts no responsibility for the buyer's selection and use of Whitman Controls products. Buyer's interpretation and implementation of application suggestions and recommendations by Whitman Controls, general or specific, transmitted verbally or in writing, published or unpublished, is strictly at the buyer's own risk.

Terms and Conditions:

All sales FOB Bristol, CT prepaid and added to the invoice. All prices net. Prices and specifications are subject to change without notice. Terms with established credit are net 30 days. Returns will not be accepted without a return authorization number issued by Whitman Controls. A 30% restocking fee will be charged on all items returned unless merchandise shipped was due to a Whitman Controls error.

International Terms and Conditions:

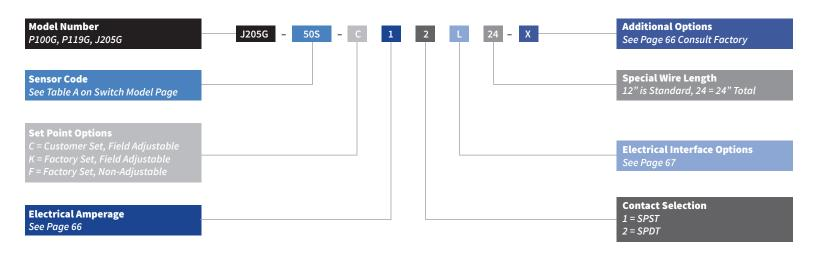
All sales FOB Bristol, CT. Payment prepaid in U.S. Dollars, on a U.S. Bank or by electronic transfer to a Whitman Controls banking institution.

Three Year Limited Warranty

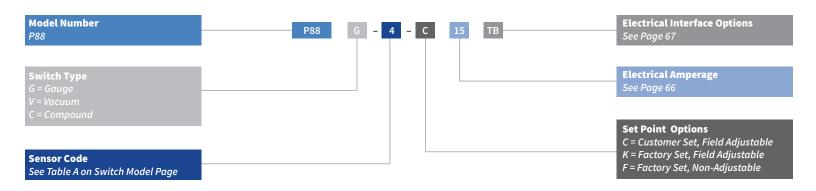
The proven quality and reliability of Whitman Controls Corporation Pressure, Vacuum, Liquid Level, and Temperature Switches are backed by our 3 Year Limited Warranty when used in normal operation. Our complete warranty statement is provided with all quotations or is available on request.



All Pressure, Vacuum and Compound Switch Models Except P88, P90, P95



P88 Pressure, Vacuum, Compound Switches





P88V

Economical Vacuum Switch

OVERVIEW

The Whitman Controls P88V Economical Vacuum switches are typically used in applications where reliable switch control supersedes accuracy of set point. These switches can be used in dry indoor applications or placed within an enclosure. Controlling on and off functions for fans and pumps where one may need a wide differential to prevent over-cycling is an ideal application use for the P88V.



KEY FEATURES

- Consistent switch control
- Set point options: Factory set, field adjustable, or a combination
- Extensive operating temperature range

SPECIFICATIONS

• Set point Range: 6.0 to 28.0 in Hg

• Max System Vacuum: 29.9 InHg

• Temperature Range: -31°F to +185°F (-35°C to +85°C)

• Amps: 1 - 15 Amps

• Sensor Element: Diaphragm

• Weight: 7.4 oz

• Cycling: Not to exceed 100 CPM

Wetted Parts:

Diaphragm: Buna N and Brass

Seal: Loctite #271

Body with Fitting: Zinc alloy,

chromate finish

Standard Thread: 1/4-18 NPT Male

Optional Thread: 1/4-18 BSPT male,

1/8-27 NPT male

SENSOR CODE AND PERFORMANCE CHARACTERISTICS

	Table B		
SENSOR CODE	MAXIMUM SYSTEM VACUUM / PRESSURE	SET POINT REPEATABILITY	SET POINT RANGE
	Inches Hg / PSIG	Inches Hg	Inches Hg
1	29.9 / 600	± 1.2	6.0 - 28.0

^{*}Exceeding sensor capacity may cause shift in set point




P100V

High Accuracy Low Vacuum Environment Vacuum Switch

OVERVIEW

The Whitman Controls P100V High Accuracy Low Vacuum Environment Vacuum switches are ideal in low vacuum applications where precision of setpoint must be high and repeatability low. These switches are commonly used in natural gas well heads, natural gas generator sets, and air applications like forced draft blowers. The P100V can be used both in dry indoor applications or within an enclosure.



KEY FEATURES

- Highly accurate setpoints and repeatability
- Set point options: Factory set, field adjustable, or a combination
- Extensive operating temperature range
- Wide range of electrical interfaces available
- SPDT or SPST availability

SPECIFICATIONS

- Set Point Range: 5.4 to 150 ln. H₂0 (0.4 to 11.0 lnHg)
- Max System Vacuum: 149.5 In. H₂0, 11.0 InHg
- Temperature Range: -65°F to +190°F (-54°C to +88°C)
- Amps: 5 Amps Max
- Sensor Element: Diaphragm
- Weight: 7.8 oz (varies slightly with electrical interface selection)
- Cycling: Not to exceed 100 CPM
- Wetted Parts:

Diaphragm: Buna N with 316 stainless steel reinforcing

Seal: Loctite #271

Body: Anodized aluminum

Standard Thread: 1/8-27 NPT male, other fittings available in quantities

SENSOR CODE AND PERFORMANCE CHARACTERISTICS

Table A								
SENSOR CODE	MAVIMINA CV	MAXIMUM SYSTEM VACUUM		EDEATABLITY		SET POIN	IT RANGE	
	MAXIMUM SYS	STEM VACOUM	SET POINT REPEATABILITY		DECREASING		INCREASING	
	Inches Hg	Inches H₂0	Inches Hg	Inches H₂0	Inches Hg	Inches H₂0	Inches Hg	Inches H₂0
1	11.0	-	± 0.06	-	0.4 - 9.9	-	0.5 - 11.0	-
1	-	149.5	-	± 0.8		5.4 - 134.53	-	6.8 - 149.5

26

^{*}Exceeding sensor capacity may cause shift in set point



P117V

Stainless Steel Miniature Vacuum Switch

OVERVIEW

The Whitman Controls P117V Stainless Steel Miniature Vacuum switches are sharp, highly versatile devices that can be used in hundreds of OEM and routine mechanical applications. There are numerous fitting and electrical connection options available.

KEY FEATURES

- Miniature size
- Stainless steel body
- Set point options: Factory set, field adjustable, or a combination
- Extensive operating temperature range
- Wide range of electrical interfaces available
- SPDT or SPST availability

SPECIFICATIONS

- Set Point Range: 1.6 to 28.2 In Hg
- Max System Pressure: 0 PSIG
- Temperature Range: -65°F to +225°F (-54°C to +107°C)
- Amps: 5 Amps Max
- Sensor Element: Capsule
- Weight: 3.0 oz (varies with electrical interface selection)
- Cycling: 3H/5H Not to exceed 60 CPM, 10H – Not to exceed 20 CPM
- · Wetted Parts:

Capsule: 17-7 PH Seal: Loctite #271

Fitting: 303 Stainless steel

Standard Thread: 1/8-27 NPT male Optional Threads: 1/4-18 NPT male,

7/16-20 UNF male



SENSOR CODE AND PERFORMANCE CHARACTERISTICS

	Table A	Tab	le B		
SENSOR CODE	MAXIMUM SYSTEM VACUUM*	SET POINT REPEATABILITY	SET POINT RANGE		
	Inches Hg	Inches Hg	DECREASING INCHES Hg	INCREASING INCHES Hg	
3H	29.9	± 1.2	1.6 - 27.0	2.7 - 28.2	
5H	29.9	± 2.0	4.0 - 24.8	5.1 - 28.2	
10H	29.9	± 4.0	6.0 - 21.5	8.4 - 28.2	

*Exceeding sensor capacity may cause shift in set point



P117LV

NEMA 4 Stainless Steel Vacuum Switch

OVERVIEW

The Whitman Controls P117LV NEMA 4 Stainless Steel Vacuum Switches are the weather-proof, liquid-resistant version of the P117V. The NEMA 4 rating makes these rugged switches suitable for outside applications or in areas of condensing humidity. Unlike the P117V, the P117LV set point is factory set to customer specification and is non-adjustable. Numerous fitting options are available.

KEY FEATURES

- Miniature size
- Stainless steel body
- NEMA 4 Rated
- Set point options: Factory set, field adjustable, or a combination
- Extensive operating temperature range
- Wide range of electrical interfaces available
- SPDT or SPST availability

SPECIFICATIONS

- Set Point Range: 1.6 to 28.2 In Hg
- Max System Pressure: 0 PSIG
- Temperature Range: -65°F to +225°F (-54°C to +107°C)
- Amps: 5 Amps Max
- Sensor Element: Capsule
- Weight: 3.0 oz (varies slightly with electrical interface selection)
- Cycling: 3H/5H Not to exceed 60 CPM, 10H – Not to exceed 20 CPM
- Wetted Parts:

Capsule: 17-7 PH

Fitting: 303 Stainless steel

Standard Thread: 1/8 -27 NPT male Optional Threads: 1/4 -18 NPT male





SENSOR CODE AND PERFORMANCE CHARACTERISTICS

	Table A	Tab	le B		
SENSOR CODE	MAXIMUM SYSTEM VACUUM*	SET POINT REPEATABILITY	SET POINT RANGE		
	Inches Hg	Inches Hg	DECREASING INCHES Hg	INCREASING INCHES Hg	
3H	29.9	± 1.2	1.6 - 27.0	2.7 - 28.2	
5H	29.9	± 2.0	4.0 - 24.8	5.1 - 28.2	
10H	29.9	± 4.0	6.0 - 21.5	8.4 - 28.2	

*Exceeding sensor capacity may cause shift in set point



W117V

Ultra Pure Stainless Steel Vacuum Switch

OVERVIEW

The Whitman Controls W117V Ultra Pure Stainless Steel Vacuum Switches have all welded stainless steel interiors which are Helium leak checked to pass 4×10^{-9} Std CC/Sec. These switches are used in silicon wafer ovens, numerous medical devices, and other applications where even the slightest impurities are not tolerated. There are a number of fitting options available featuring the $\frac{1}{4}$ " VCR Male and many interface options to fit any application.

KEY FEATURES

- High purity
- Welded stainless steel body and interiors, helium leak checked
- Set point options: Factory set, field adjustable, or a combination
- Extensive operating temperature range
- Wide range of electrical interfaces available
- SPDT or SPST availability

SPECIFICATIONS

- Set Point Range: 1.6 to 28.2 In Hg
- Max System Pressure: 0 PSIG
- Temperature Range: -65°F to +225°F (-54°C to +107°C)
- Amps: 5 Amps Max
- Sensor Element: Electric beam welded, helium leak tested (4 x 10-9 Std cc/sec)
- Weight: 3.0 oz (varies slightly with electrical interface selection)
- Cycling: 3H/5H Not to exceed 60 CPM, 10H – Not to exceed 20 CPM
- · Wetted Parts:

Capsule: 17-7 PH, electron beam

welded

Fitting: 303 Stainless steel
Standard Thread: 1/8-27 NPT male
Optional Threads: 1/4 VCR male,

1/4-18 NPT male



SENSOR CODE AND PERFORMANCE CHARACTERISTICS

	Table A	Tab	le B		
SENSOR CODE	MAXIMUM SYSTEM VACUUM*	SET POINT REPEATABILITY	T REPEATABILITY SET POINT RANGE		
	Inches Hg	Inches Hg	DECREASING INCHES Hg	INCREASING INCHES Hg	
3H	29.9	± 1.2	1.6 - 27.0	2.7 - 28.2	
5H	29.9	± 2.0	4.0 - 24.8	5.1 - 28.2	
10H	29.9	± 4.0	6.0 - 21.5	8.4 - 28.2	

*Exceeding sensor capacity may cause shift in set point



W117LV

NEMA 4 Ultra Pure Stainless Steel Vacuum Switch

OVERVIEW

The Whitman Controls W117LV NEMA 4 Rated Ultra Pure Stainless Steel Vacuum Switches have all welded stainless steel interiors which are Helium leak checked to pass 4 x 10-9 Std cc/sec. These are the weather-proof, liquid-resistant version of the W117V suitable for outside applications or in areas of condensing humidity. These switches are used in Silicon Wafer Ovens, Medical Applications and where any impurities are not tolerated. There are numerous fitting options available featuring the 1/4" VCR Male. Unlike the W117V, the W117 LV set point is factory set to customer specification and is non-adjustable.

KEY FEATURES

- NEMA 4 Rated
- High purity
- Stainless steel body and interior, helium leak checked
- Weather-proof and liquid-resistant
- Set point options: Factory set to customer specification, non-adjustable
- Wide range of electrical interfaces available
- SPDT or SPST availability

SPECIFICATIONS

- Set Point Range: 1.6 to 28.2 In Hg
- Max System Pressure: 0 PSIG
- Temperature Range: -65°F to +225°F (-54°C to +107°C)
- Amps: 5 Amps Max
- Sensor Element: Electric beam welded, helium leak tested (4 x 10-9 Std cc/sec)
- Weight: 3.0 oz (varies slightly with electrical interface selection)
- · Wetted Parts:

Capsule: 17-7 PH, electron beam

welded

Fitting: 303 Stainless steel Standard Thread: 1/8-27 NPT male Optional Threads: 1/4 VCR male,

1/4-18 NPT male





SENSOR CODE AND PERFORMANCE CHARACTERISTICS

	Table A	Tab	le B		
SENSOR CODE	MAXIMUM SYSTEM VACUUM*	SET POINT REPEATABILITY	SET POINT RANGE		
	Inches Hg	Inches Hg	DECREASING INCHES Hg	INCREASING INCHES Hg	
3H	29.9	± 1.2	1.6 - 27.0	2.7 - 28.2	
5H	29.9	± 2.0	4.0 - 24.8	5.1 - 28.2	
10H	29.9	± 4.0	6.0 - 21.5	8.4 - 28.2	

*Exceeding sensor capacity may cause shift in set point



P119V

Zinc Diecast Body Vacuum Switch

OVERVIEW

The Whitman Controls P119V Zinc Diecast Body Vacuum Switches are the inexpensive version of the P117V and recommended for indoor OEM use. It is commonly used in the medical field and as a safety switch in numerous applications. The compact nature of these switches make them ideal for tight spaces. They are available with a cast in ¼" NPT fitting as an option. There are also several electrical interface options available.

KEY FEATURES

- Zinc Diecast Body
- Set point options: Factory set, field adjustable, or a combination
- Extensive operating temperature range
- Wide range of electrical interfaces available
- SPDT or SPST availability

SPECIFICATIONS

- Set Point Range: 1.6 to 28.2 In Hg
- Max System Pressure: 0 PSIG
- Temperature Range: -65°F to +225°F (-54°C to +107°C)
- Amps: 5 Amps Max
- Sensor Element: Capsule
- Weight: 2.0 oz (varies slightly with electrical interface selection)
- Cycling: 3H/5H Not to exceed 60 CPM, 10H – Not to exceed 20 CPM
- Wetted Parts:

Capsule: 17-7 PH Seal: Loctite #271

Body with Fitting: Round body – Zamac 3, chromate finish

Hex body – ZA8, chromate finish Standard Thread: 1/8-27 NPT male Optional Threads: 1/4-18 NPT male

(Hex body only)





(Shown with TB Interface)



SENSOR CODE AND PERFORMANCE CHARACTERISTICS

	Table A	Tab	le B		
SENSOR CODE	MAXIMUM SYSTEM VACUUM*	SET POINT REPEATABILITY	SET POINT RANGE		
	Inches Hg	Inches Hg	DECREASING INCHES Hg	INCREASING INCHES Hg	
3H	29.9	± 1.2	1.6 - 27.0	2.7 - 28.2	
5H	29.9	± 2.0	4.0 - 24.8	5.1 - 28.2	
10H	29.9	± 4.0	6.0 - 21.5	8.4 - 28.2	

*Exceeding sensor capacity may cause shift in set point



J205V

J205V High Pressure Vacuum Set Point Vacuum Switch

OVERVIEW

The Whitman Controls J205V High Pressure Vacuum Set Point Vacuum Switches are among our most versatile offering, affording the end user an extensive operating environment and a wide range of set point optionality. These switches can be exposed to 5,000 psig without compromising integrity or vacuum set point. Uses include gas bottle change switches and oil or water supply control. They are frequently used in pump and reservoir applications. The internals are stainless steel with a diaphragm O-ring that is available in numerous compounds.

KEY FEATURES

- Vacuum set points with overpressure feature, allowing the switch to be subject to high pressure without compromising integrity
- Set point options: Factory set, field adjustable, or a combination
- Extensive operating temperature range
- Wide range of electrical interfaces available
- SPDT or SPST availability
- Wide range of set point optionality

SPECIFICATIONS

- Set Point Range: 1.6 to 28.2 In Hg
- Proof Pressure: 5,000 PSIG
- Temperature Range: -65°F to +225°F (-54°C to +107°C)
- Amps: 5 Amps Max
- Sensor Element: Diaphragm
- Weight: 4.0 oz (varies slightly with electrical interface selection)
- Cycling: Not to exceed 100 CPM
- · Wetted Parts:

Diaphragm: 316 Stainless steel Seal: Loctite #271 Body / Fitting: 303 Stainless steel O-Ring: Buna N Standard (Special material available upon request) Standard Thread: 1/8-27 NPT male Optional Threads: 1/4 VCR male, 1/4-18 NPT male, 7/16-20 UNF male







SENSOR CODE AND PERFORMANCE CHARACTERISTICS

	Table A				le B
SENSOR CODE	MAXIMUM SET POINT	MAXIMUM SYSTEM PRESSURE*	SET POINT REPEATABILITY	SET POIN	IT RANGE
	Inches Hg	PSIG	Inches Hg	DECREASING Inches Hg	INCREASING Inches Hg
1S	29.9	5000	± 1.6	1.6 - 22.5	2.2 - 28.2
10S	29.9	5000	± 8.0	8.0 - 21.8	8.0 - 28.2

^{*}Exceeding sensor capacity may cause shift in set point



J205LV

J205LV NEMA 4 High Pressure Vacuum Set Point Vacuum Switch

OVERVIEW

The Whitman Controls J205LV NEMA 4 High Pressure Vacuum Set Point Vacuum Switches are among our most versatile offering, affording the end user an extensive operating environment and a wide range of set point optionality. These switches can be exposed to 5,000 psig without compromising integrity or vacuum set point. The J205LV is the NEMA 4 rated weather-proof, liquid-resistant version of the J205G, suitable for outside applications or in areas of condensing humidity. Uses include gas bottle change switches and oil or water supply control. They are frequently used in pump and reservoir applications. The internals are stainless steel with a diaphragm O-ring that is available in numerous compounds.

KEY FEATURES

- NEMA 4 Rated
- Vacuum set points with overpres sure feature, allowing the switch to be subject to high pressure without compromising integrity
- Weather-proof and liquid-resistant
- Set point options: Factory set to customer specification, non-adjustable
- Extensive operating temperature range
- Wide range of electrical interfaces available
- SPDT or SPST availability
- Wide range of set point optionality

SPECIFICATIONS

- Set Point Range: 1.6 to 28.2 In Hg
- Proof Pressure: 5,000 PSIG
- Temperature Range: -65°F to +225°F (-54°C to +107°C)
- Amps: 5 Amps Max
- Sensor Element: Diaphragm
- Weight: 4.0 oz (approx.)
- Cycling: Not to exceed 100 CPM
- Wetted Parts:

Diaphragm: 316 Stainless steel

Seal: Loctite #271

Body / Fitting: 303 Stainless steel O-Ring: Buna N Standard, special materials available upon request Standard Thread: 1%-27 NPT male



FU (E

SENSOR CODE AND PERFORMANCE CHARACTERISTICS

	Table A				le B
SENSOR CODE	MAXIMUM SET POINT	MAXIMUM SYSTEM PRESSURE*	SET POINT REPEATABILITY	SET POINT RANGE	
	Inches Hg	PSIG	Inches Hg	DECREASING Inches Hg	INCREASING Inches Hg
1S	29.9	5000	± 1.6	1.6 - 22.5	2.2 - 28.2
10S	29.9	5000	± 8.0	8.0 - 21.8	8.0 - 28.2

*Exceeding sensor capacity may cause shift in set point



Electrical Switch Selection Tables

ALL MODELS EXCEPT P88, P90 & P95

SWITCH CODE	VOLTS AC / DC	AMP RESISTIVE	AMP INDUCTIVE	CONTACT MATERIAL
.1	125 / 30	.1	-	GOLD PLATE
1	115 / 28	1/1	1/.5	GOLD
3	125 / 30	3/2	-	SILVER
5	250 / 28	5 / 5	5/3	SILVER

Above switches are SPDT, but may be used as SPST.

MODELS P90 & P95 ONLY

SWITCH CODE	VOLTS	AMP RESISTIVE	HORSE POWER @ 250 VAC	CONTACT MATERIAL
1	30 VDC / 125 VAC	1	-	GOLD
5	30 VDC / 250 VAC	5	-	SILVER
11	30 VDC / 250 VAC	11	1/4	SILVER

Above switches are SPDT, but may be used as SPST.

MODEL P88 ONLY

SWITCH CODE	VOLTS	AMP RESISTIVE	HORSE POWER @ 250 VAC	CONTACT MATERIAL
1	30 VDC / 125 VAC	1	-	GOLD
5	250 VAC	5	0.1	SILVER
10	250 VAC	10	1/3	SILVER
15	250 VAC	15	1/2	SILVER
25	250 VAC	25	2	SILVER

Above switches are SPDT but may be used as SPST. 25 Amp switch available on codes 4, 5, & 6 only.

For dry circuitry, i.e. 5VDC:50 rnA or less, use gold contact switch (Code .1 or 1). If less than 20mA, performance of electrical switch will be environmentally dependent. If there is some form of contamination (dust, dirt, oil, chemical residue, etc.) at point of contact, the electrical switch could perform intermittently, as there would be Insufficient current to burn off any possible contamination.

Optional Electrical Interfaces

Available for Models

P100, P117, P119, J205, P605, J705 and W117



T Standard solder type terminals also accept AMP 60789-2 and 60598-4 Pin Receptacles



TS
Three flat bar terminals with
#6-32 pan head screws at
right angle



TB 3 standard 1/4" terminals accept arc-less (or equal) female quick connect terminals



DIN Male Plug "F" Set Only Except "C", "K" & "F" Set on P605 Series Units

DN Pin-out:

1 = Common

2 = N/C

3 = N/O

Other Pin-outs on request

For L and U Electrical Interfaces

2 or 3 wire pigtail furnished in 12" length Standard-supplied #20 AWG Insulated with polyvinyl chloride – 300 volts.

COLOR CODE:

Black – Common White – N.O. Red – N.C.



"M" Interface Quick-Disconnect 3-Pin Connector

This interface is rated as environmentally resisting. It is intended for use where the connector will be subjected to heavy condensation and rapid changes in environmental temperature or pressure. This connector is equivalent to MS3102E-10SL-3P. Applicable to models shown below only.



"M" Interface P117, J705, J205, P605 "F" Set Only Except "C" "K" and "F" Set on P605



MS3106E Connectors – All Models With "M" Interface

Interface Options

Optional Electrical Interfaces Available for Model P8**8**



TB 1/4" (TB) Blade terminals UL Recognized CSA Listed



TS Screw Terminal UL Listed (except 25 amp) CSA Listed



Popular Options:

- SPECIFIC RESET POINT RANGE (Calibrated Switch)
- PIGTAILS Standard, Non-jacketed ("L" Interface)
 12" long included in price, longer lengths available
 18 AWG, 20 AWG Wire in various colors
- PIGTAIL WITH PVC JACKET ("L" Interface) 12" length, longer lengths available
- UL and/or CSA Consult Factory

Some product is covered by UL-CSA approval under the following file numbers: UL E 109178 – CSA LR62173 – P88, P117, W117, P119, J205. UL E 123402 – CSA LR87500 – Wiring harness

- PIN RECEPTACLE AMP 60598-4 or equal Three per set ("T" interface)
- VOLTAGE SPIKE ARRESTOR AC/DC Voltage, SPST/SPDT Switches
- BAR CODING
- R/C CIRCUITS FOR CURRENT BELOW 10rnA
- O-RINGS (J205, P605, J705 only)

 Special materials upon request
- ROLL STAMPING/STENCILING
- COMPUTER DIAGNOSIS CAPABILITY
- SHRINK TUBING
- CONVOLUTED CONDUIT
- LABELING
- TEFLON TAPE Available on NPT Fittings
- THREAD LOCKER Available on all Fittingss

Adapters:

Models P100, P119 and J705 are available with optional port thread adapters.



1/8" NPT to 1/4" NPT



1/8" NPT to 7/16-20 SAE



1/8" NPT to 9/16-18 SAE

Fittings:

Most models can be obtained with a variety of fittings. Some common fittings are shown below. Please specify when ordering.



1/8 NPT Fitting (Optional for P605)



1/4 NPT Fitting (Optional for P117, P119 J205, W117)



7/16-20 Thread Fitting (Optional for P117, J205)



1/4" VCR Fitting (Optional for P117, W117, J205)



1/2-20 SAE Fitting with Optional O-Ring (Optional zinc diecast for P90) (Optional stainless steel for P95)

Set Point Adjustments and Wiring Instructions

SET POINT ADJUSTMENTS

PRESSURE SWITCHES

PRESSURE SET POINT ADJUSTMENT-JAM NUT STYLE ADJUSTING RING MODELS P100, P117, W117, P119, J205, J705 – K OR C SET.

The K & C designs are readily adjustable throughout their prescribed range by loosening the knurled locking ring. Turning the electrical switch clockwise will lower the set point, turning it counterclockwise will increase the set point. When desired set point is reached, the assembly is locked again by tightening the knurled locking ring.

Entire adjustable range may be covered by rotating approximately 250° each side of the mean.

The knurled locking ring requires very little effort to establish a reliable locked position. By placing a wrench on the fitting hex to hold switch body in position, grip the knurled locking ring with pliers and turn counterclockwise to loosen or clockwise to tighten. Only a slight snug is required to lock in position.

VACUUM SET POINT ADJUSTMENT - VACUUM MODELS

To lower set point turn electrical switch counterclockwise. To raise set point turn electrical switch clockwise.

PRESSURE SET POINT ADJUSTMENT - MODEL P605

Slide spring clip cover down past adjusting ring window. Insert .093 inch dia. pin into adjusting ring radial hole. Pushing the pin to the right (counterclockwise) will lower the set point: to the left (clockwise) will raise the set point. Align center of pin holes to the desired pressure. When desired set point is reached, remove pin and slide up the cover to close the adjusting ring window.

PRESSURE SET POINT ADJUSTMENT MODEL P88 K OR C SET

The standard field adjustable versions of the Guardian P/V Model P88 are easily adjusted throughout the prescribed pressure range by aligning the top of the knurled adjusting nut with the desired pressure setting indicated on the adjacent range scale.

PRESSURE SET POINT FOR ADJUSTABLE SWITCHES

All switches are easy to adjust. First, loosen the knurled locking ring. Now, set the sliding gauge pointer to the desired pressure point. Tighten the locking ring and the pressure (vacuum) switch is locked and ready to use.

NOTE: Little effort is required to establish a reliable locked position. If tools are used, place a wrench on the hex nut under the switch to hold the switch body in place; then grip the knurled locking ring with pliers to tighten or loosen as desired.

Loosen knurled ring, set pointer to desired pressure and tighten ring to hold in position.



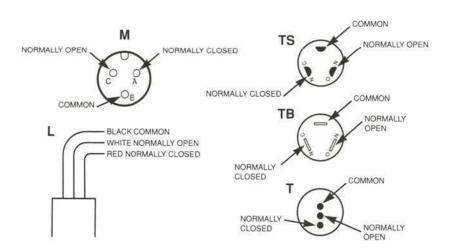
Knurled Locking Ring

On P605 Models, insert the pin (provided) into the adjusting ring and align center of pin holes to the desired pressure.



WIRING INSTRUCTIONS

MODELS P90, P95, P100, P117, P119, J205, J705, P605, W117



MODEL P88 Type TB [Terminal Blades] Common Normally Open Normally Closed Normally Open Normally Open Normally Open



WHITMANVALUE

High Quality Switches, Fully Customizable, with an Unrelenting Focus on Superior Service

Whitman Controls has been a leader in the pressure, vacuum, and liquid level switch industry for over 40 years. The Whitman Value is built on our differentiated offering of high quality switches, and the ability to deliver product to EXACT customer specifications in two weeks or less. Off the shelf switches limit an application's functionality and versatility – Why choose a competitor switch that results in inferior performance? We take into account your application and media environment, as well as all desired specifications to design a switch that will meet performance needs and exceed your expectations. Quality switches, designed to customer specifications in two weeks or less, with an unrelenting focus on superior service - Together they add up to the Whitman Value.

ISO 9001 Certified – We Hold Ourselves, and Our Products, to the Highest Standards

Whitman Controls is ISO 9001:2015 Certified, which gives our customers the confidence that we hold our internal processes, and products, to the highest standards of quality and rigorous testing requirements. You can be confident that the product you receive has met all necessary regulatory requirements and will outperform your desired expectations.

Experience and Knowledge, That's Invaluable.

Whitman Controls directs its years of design and manufacturing experience toward providing value-added services to our customers. These services can help you lower costs and increase efficiency. Our engineering team will work intimately with you and your team to design a switch that will maximize application performance no matter what the environment. In addition, our exceptional mechanical abilities allow us to perform additional assemblies and deliver more complete tested systems and subassemblies.

Diversified Product Offering – More Choices and More Savings.

We offer the most extensive pressure, vacuum, and liquid level switch offering in the industry. What does this mean for you? The ability to identify a switch that is suited perfectly for your application at a price that doesn't break your budget. At Whitman, we are constantly evaluating our input prices to identify savings we can pass along directly to the buyer. And we do all of this without sacrificing performance and quality.

Numerous Choices and Additional Options – Have it your Way.

Need additional wire on top of the 12" standard offering? Looking for a 1/4" NPT fitting instead of 1/8" NPT? Need Teflon tape or Loctite Vibraseal on your fitting? These are just a few of the numerous additional options that are available to customers on all our switch offerings. You have a need and we have an answer. All our switches can be customized to meet any end-user requirements.

At the Other End, Whitman Can Handle Wire Harness Assemblies Too.

As a UL and CSA approved harness assembly house, Whitman can do your next level of assembly. With our capabilities we can provide "value-added" benefits top to bottom. Whitman can guarantee leak free subassemblies and can handle a wide variety of switch mounts in customer designed systems. From T's to elbows, we will purchase and assemble parts and switches to your specifications.

Plus we can do it all at a price that will save you money. Call or email us today and we will give you a quotation on your assembly project.

Quality products, fully customizable, with a commitment to superior service. Together they add up to the Whitman Value.





201 Dolphin Road Bristol, CT 06010 Sales Inquiries: sales@whitmancontrols.com

Customer Service: 800-233-4401

Phone: +1-860-583-1847 Engineering Inquiries: Fax: +1-860-583-5293 engineering@whitmancontrols.com

www.whitmancontrols.com